

# FORMER WALMART BUILDING UP TO 70,000 SF AVAILABLE

1670 Mitchell Rd - Ceres, CA

## PROPOSED PADS ALSO AVAILABLE FOR LEASE



For further information, contact:

Steve Edwards Lic # 00977718

916-277-8123 steve@theedwardsco.com

Miles Edwards Lic # 02186200 916-277-8124 miles@theedwardsco.com



## **SITE PLAN**



#### **BUILDING AREA**

Retail 128,000 sf

Restaurant Pads 6,125 sf

Auto 6,700 sf

Bank 3,350 sf

#### **REQUIRED PARKING**

644 (200sf/car)

62 cars (100sf/car)

23 cars (100sf/car)

12 cars (100sf/car)

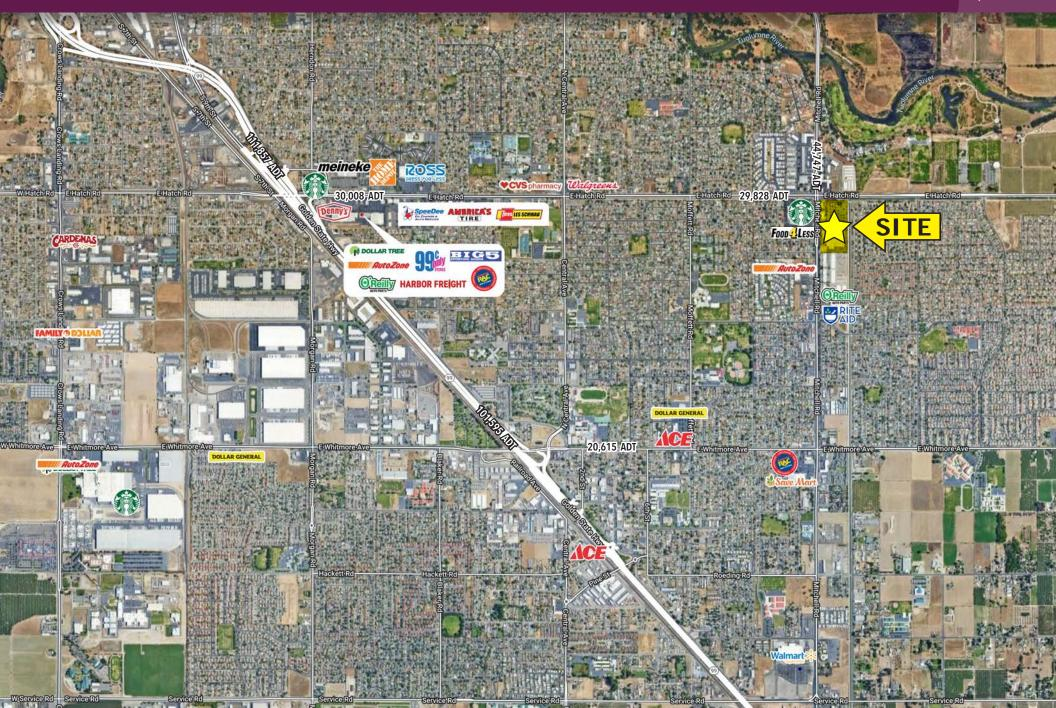
741 cars Required 707 cars Provided





## TRADE AREA AERIAL





## **WIDE AERIAL**





### **DEMOGRAPHICS**



5 Mile Radius

201,267 POPULATION

3.5
AVE HH SIZE

\$76,347

32.9
MEDIAN AGE



HOME OWNERSHIP



27,811 33,882

**RENTERS** 

**OWNERS** 



**EDUCATION** 

31.2% 45.0% HS GRAD SOME COLLEGE 6.9% 13.8%



**EMPLOYMENT** 



95.1% EMPLOYED

4.9%

ED UNEMPLOYED



RACE & ETHNICITY

White	41.8%
Asian	5.9%
American Indian	2.0%
African-American	3.0%
Hispanic	56.4%
Two or More Races	32.8%

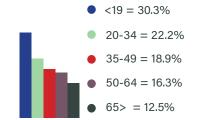


**ASSOCIATES** 

GENDER & AGE

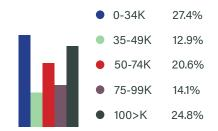
**BACHELORS** 

50.0% 50.0% women





INCOME BY HOUSEHOLD





52.6% HOUSING

14.9% FOOD

18.4% **VEHICLE** 

3.5% FURNITURE

3.5% APPAREL

1.3% PERSONAL CARE

 $4.2\% \\ \text{TRAVEL}$ 

5.6% ENTERTAINMENT

